

2S8WE 1RP Series

2W - Single Output - Wide Input - Isolated & Regulated DC-DC Converter

+ Operating temperature range:

Continuous short circuit

🕂 Industry standard pinout

-40°C to +85°C

protection (SCP)

Ð



DC-DC Converter

2 Watt

The 2S8WE 1RP series is a family of cost effective 2W single output DC-Dc converters, specially designed for applications where a wide range input voltage power supplies are isolated from the input power supply in a distributed power supply system on a circuit board.

These products apply to:

- 1) Where the voltage of the input power supply is wide range (voltage range $\leq 2:1$)
- 2) Where isolation is necessary between input and output (isolation voltage≤1000VDC)
- 3) Where the regulation of the output voltage and the output ripple noise are demanded

| Output specificatio | ns | | | | |
|---------------------------------|---|-----|-----|----------------------|-------|
| Item | Test condition | Min | Тур | Max | Units |
| Output voltage accuracy | Nominal Vin and full load | | | ±3 | % |
| Line regulation | Vin=min to max,full load | | | ±0.5 | % |
| Load regulation | 20% to 100% full load | | | ±0.8 | % |
| Ripple & Noise | 20MHz Bandwidth • 5V-9V models • 12V-24V models | | | 100 1% of Vout | mVp-p |
| Transient response setting time | 50% load step change | | 350 | | ms |

| Isolation specification | ons | | | | |
|-------------------------|------------------|------|-----|-----|-------|
| Item | Test condition | Min | Тур | Max | Units |
| Isolation voltage | | 1000 | | | VDC |
| Isolation resistance | 500VDC, input to | 1000 | | | MΩ |

Example: 2S8WE_0505S1RP

2=2Watt; S8= SIP8; W=wide input (2:1); E= cost effective; 5 - 9Vin; 5Vout; S= Single output; 1= 1000VDC; R= Regulated output P= Short circuit protection

| SHORT CIRCUIT | RoHS |
|---------------|------------------|
| | compliant 6/6 |

Ð



Wide 2:1 input voltage range
Efficiency up to 80%

Regulated output types

Internal SMD construction

I/O Isolation 1KVDC

| Common specifications | |
|------------------------------|--|
| Short circuit protection: | Continuous |
| Cooling: | Free air convection |
| Operation temperature range: | -40°C~+85°C |
| Operating case temperature: | 100°C max. |
| Storage temperature range: | -40°C ~+125°C |
| Storage humidity range: | < 95% |
| Soldering temperature: | 260°C max, 1.5mm from case for 10 sec |
| Switching frequency: | 100~650kHz |
| Temperature coefficient: | 0.02%/°C typ. |
| Case material: | Non-conductive black plastic [UL94-V0] |
| Potting material: | Epoxy [UL94-V0] |
| MTBF (MIL-HDBK-217F): | >1500000 hours |
| Weight: | 4.5g |
| Dimensions: | 21.8x9.2x11.1mm |

Input specifications

| input specifications | | | | | | |
|----------------------|----------------|-----|-----|-----|-------|--|
| Item | Test condition | Min | Тур | Max | Units | |
| Input filter | Capacitor | | | | | |

Note:

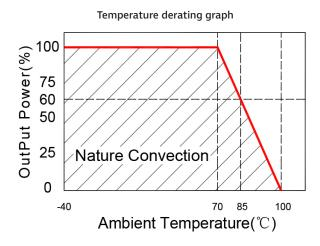
- 1. All specifications measured at Ta=25°C, humidity<75%, nominal input voltage and rated output load unless otherwise specified.
- 2. Capacitive load: test by nominal input voltage and constant resistor load.
- 3. Exceeding the absolut ratings of the unit could cause damage. It is not allowed for continuous operating.
- 4. In this datasheet, all the test methods of indications are based on corporate standards.

2S8WE_1RP Series

2W - Single Output - Wide Input - Isolated & Regulated DC-DC Converter

| Part Number | Input Voltage [V] | Output Voltage [VDC] | Output Current [mA, max] | Efficiency [%, typ] |
|----------------|-------------------|----------------------|--------------------------|---------------------|
| 2S8WE_0505S1RP | 5-9 | 5 | 400 | 65 |
| 2S8WE_0509S1RP | 5-9 | 9 | 222 | 70 |
| 2S8WE_0512S1RP | 5-9 | 12 | 167 | 70 |
| 2S8WE_0515S1RP | 5-9 | 15 | 133 | 70 |
| 2S8WE_0524S1RP | 5-9 | 24 | 83 | 70 |
| 258WE_120551RP | 9-18 | 5 | 400 | 70 |
| 258WE_120951RP | 9-18 | 9 | 222 | 80 |
| 258WE_121251RP | 9-18 | 12 | 167 | 80 |
| 258WE_121551RP | 9-18 | 15 | 133 | 80 |
| 258WE_1224S1RP | 9-18 | 24 | 83 | 80 |
| 2S8WE_2405S1RP | 18-36 | 5 | 400 | 75 |
| 2S8WE_2409S1RP | 18-36 | 9 | 222 | 80 |
| 258WE_241251RP | 18-36 | 12 | 167 | 80 |
| 2S8WE_2415S1RP | 18-36 | 15 | 133 | 80 |
| 258WE_242451RP | 18-36 | 24 | 83 | 80 |
| 2S8WE_4805S1RP | 36-72 | 5 | 400 | 70 |
| 2S8WE_4809S1RP | 36-72 | 9 | 222 | 80 |
| 2S8WE_4812S1RP | 36-72 | 12 | 167 | 80 |
| 2S8WE_4815S1RP | 36-72 | 15 | 133 | 80 |
| 2S8WE_4824S1RP | 36-72 | 24 | 83 | 80 |

Typical characteristics



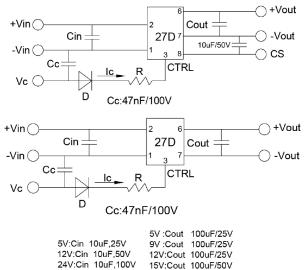
2S8WE_1RP Series

2W - Single Output - Wide Input - Isolated & Regulated DC-DC Converter

Recommended test circuit

When open or high impedance, the converter works well; when this pin is ,high', the converter shut down. It should be note that the input current should be between 5-10mA, exceeding the maximum 20mA will cause permanent damage to the converter.

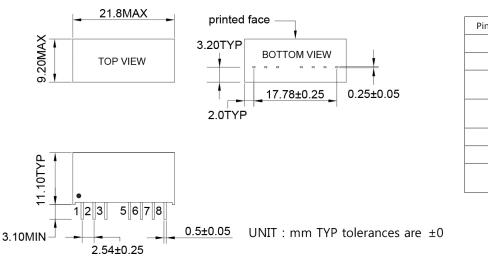
To make sure the product work at perfect operation status with full loading external capacitor is necessary and it is recommended to use high frequency low resistance electrolytic capacitor.



48V:Cin 10uF,100V

15V:Cout 100uF/50V 24V:Cout 100uF/50V

Mechanical specifications



| Pin number | Single |
|------------|--|
| 1 | -Vin |
| 2 | +Vin |
| 3 | Ctrl-Control input can (can be left open) |
| 5 | NE-No external connection allowed |
| 6 | +Vout |
| 7 | -Vout |
| 8 | CS Optional External capacitor |