

### 50ACPE\_4 series

50W - Single Output AC-DC Converter - Enclosed Switching - Universal Input - Isolated




# AC-DC Converter

50 Watt

- Universal 85 264VAC or 120 - 370VDC input voltage
- Accepts AC or DC input
- (dual-use of same terminal) ( Operating ambient temperature
- range: -30 °C to +70 °C Low standby power
- consumption, high efficiency





- 🕂 Low ripple & noise
- Output short circuit, overcurrent, over-voltage protection
- Over-voltage class III
   (designed to most ENGIEER)
- (designed to meet EN61558)
- 🕂 Operating altitude up to 5000m

The 50ACPE\_4 is one of GAPTEC's enclosed AC-DC switching power supply. It features universal AC input and at the same time accepts DC input voltage, cost-effective, low no load power consumption, high efficiency, high reliability and double or reinforced insulation. These converters offer excellent EMC performance and meet IEC/EN61000-4, CISPR32/EN55032, IEC/UL/EN62368, IEC/EN60335, GB4943, IEC/EN61558 standards and they are widely used in areas of industrial, LED, street light control, electricity, security, telecommunications, smart home etc.

Common specifications	5				
Item	Operating conditions	Min	Тур	Max	Units
Short circut protection	recovery time <5s after the short circuit disappear		ip, con ecover	tinuou: y	s,
Operating temperature		-30		+70	°C
Storage temperature		-40		+85	°C
Storage humidity	Non-condensing			95	%RH
Operating humidity	Non-condensing	20		90	%RH
Switching Frequency			65		kHz
Power derating	Operating temp derating • -30 to -25°C / 85-100VAC • 5V/+40 to +70°C	-30 to -25°C / 85-100VAC 5			%/°C
	85-165VAC • 5V/+50 to 70°C	1.33			%/°C
	165VAC-264VAC • Other output/+50 to+70°C Input voltage derating	2 2			%/°C %/°C
	• 85VAC-100VAC	1.33			%/VAC
Safety standard	IEC/UL62368-1, GB4943.1, IS132 EN62368-1, EN60335-1, EN6155 Design refer to IEC60335-1, IEC	8-1, BS	EN 623		
Safety class	CLASS I				
MTBF	MIL-HDBK-217F@25°C	>300	,000 h		
Case Material	Metal (AL1100, SGCC)				
Dimensions	99.00 x 82.00 x 30.00 mm				
Weight	180g TYP.				
Cooling Method	Free air convection				

#### Input specifications

Item	Test conditions	Min T	ур	Max	Units
Input Voltage Range	<ul><li>AC input</li><li>DC input</li></ul>	85 120		264 370	VAC VDC
Input frequency		47		63	Hz
Input current	• 115VAC • 230VAC			1.2 0.8	A A
Inrush current (Cold start)	• 115VAC • 230VAC	3 5	0 0		A A
Leakage current	240VAC	<0.75mA	1		
Hot plug	Unavailable				

Output specifications					
ltem	Test conditions	Min	Тур	Max	Units
Output voltage accuracy	Full load range • 5V • 12V/15V/24V/36V/48V		±2.0 ±1.0		% %
Line regulation	Rated load		±0.5		%
Load regulation	0% - 100% load • 5V • 12V/15V/24V/36V/48V		±1 ±0.5		% %
Ripple & noise*	20MHz bandwidth; peak-to-peak value • 5V • 12V/15V • 24V • 36V/48V			80 120 150 200	mV mV mV mV
Temperature coefficient			±0.03		%/°C
Minimum load		0			%
Stand-by power consumption				0.3	W
Hold-up time	• 115VAC • 230VAC	8 30			ms ms

\*\*The "Tip and barrel method" is used for ripple and noise test, output parallel 47uF electrolytic capacitor and 0.1uF ceramic capacitor, please refer to Enclosed Switching Power Supply Application Notes for specific information.

### Example:

### 50ACPE\_24S4

50 = 50Watt; AC = AC-DC; PE = series;

24 = 24Vout; S = single output; 4 = 4kVAC isolation

#### Note:

- Unless otherwise specified, parameters in this datasheet were measured under the conditions of Ta = 25°C, humidity <75%RH with nominal input voltage and rated output load:
- 2. The room temperature derating of 5°C/1000m is needed for operating altitude greater than 2000m;
- 3. All index testing methods in this datasheet are based on our company corporate standards
- In order to improve the efficiency at high input voltage, there will be audible noise generated, but it does not affect product performance and reliability;
- 5. We can provide product customization service,.
- 6. Products are related to laws and regulations: see "Features" and "EMC";
- 7. The out case needs to be connected to the earth of system when the terminal equipment in operating;
- Our products shall be classified according to ISO14001 and related environmental laws and regulations, and shall be handled by qualified units;

### 50ACPE\_4 series

50W - Single Output AC-DC Converter - Enclosed Switching - Universal Input - Isolated

Protection specification	ns		Isolation sp	oecifications				
Over-current protection		110%-200% Io, self-recovery	Item	Test conditions	Min	Тур	Max	Units
Over-voltage protection	<ul> <li>5V</li> <li>12V</li> <li>15V</li> <li>24V</li> <li>36V</li> </ul>	<ul> <li>≤ 6.3VDC (Output voltage clamp or hiccup)</li> <li>≤ 16.2VDC (Output voltage clamp or hiccup)</li> <li>≤ 21.75VDC (Output voltage clamp or hiccup)</li> <li>≤ 33.6VDC (Output voltage clamp or hiccup)</li> <li>≤ 48.6VDC (Output voltage clamp or hiccup)</li> </ul>	Isolation Test	Electric strength test for 1min., leakage current <10mA • Input - ① • Input - ① • Output - ① • Output - ① • (<5mA)	2000 4000 1250			VAC VAC VAC
*Output voltage hiccup o	• 48V or clamp	≤ 60VDC (Output voltage clamp or hiccup)	Insulation Resistance	At 500VDC • Input - 🕒 • Input - output	100 100			ΜΩ ΜΩ

• Output -

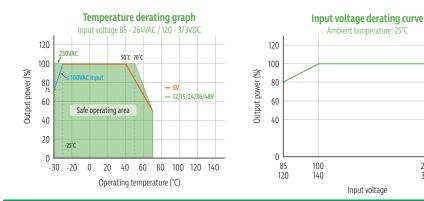
T

**EMC** specifications CLASS B Emissions CE CISPR32/EN55032 CISPR32/EN55032 CLASS B Emissions RE IEC/EN61000-3-2 Emissions Harmonic current CLASS A Immunity ESD IEC/EN61000-4-2 Contact ±6KV/Air ±8KV perf. Criteria A perf. Criteria A RS EC/EN61000-4-3 10V/m Immunity Immunity EFT IEC/EN61000-4-4 +2KV perf. Criteria A perf. Criteria A IEC/EN61000-4-5 line to line ±2KV/line to ground ±4KV Immunity Surge Immunity CS IEC/EN61000-4-6 10Vr.m.s perf. Criteria A Immunity Voltage dips, short interruptions and IEC/EN61000-4-11 0%,70% perf. Criteria B voltage variations immunity

# Product Selection Guide

Approval	Model	Output Power [W]	Nominal Output Voltage and Current [Vo/Io]	Output Voltage Adjustable Range (V)	Efficiency at 230VAC [%, typ]	Max. Capacitive Load (μF)
UL	50ACPE_05S4	50	5V/10A	4.5-5.5	86	8500
UL	50ACPE_12S4	50.4	12V/4.2A	10.2-13.8	87	2000
UL	50ACPE_15S4	51	15V/3.4A	13.5-18	88	1500
UL	50ACPE_24S4	52.8	24V/2.2A	21.6-28.8	89	1000
UL	50ACPE_36S4	52.2	36V/1.45A	32.4 - 39.6	89	800
UL	50ACPE_48S4	52.8	48V/1.1A	43.2-52.8	90	680

# Product Characteristic Curve



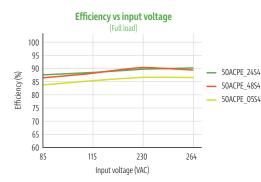
 With an AC input voltage between 85 -100VAC and a DC input between 120 -140VDC the output power must be derated as per the temperature derating curves;

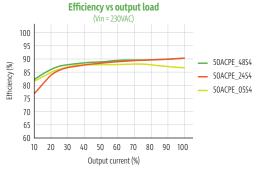
100

MΩ

2. This product is suitable for applications using natural air cooling; for applications in closed environment please consult FAE.

# Efficiency



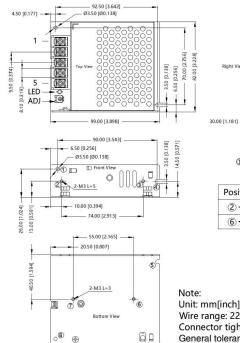


264 VAC (60Hz) 373 VDC

GAPTEC-Electronic GmbH & Co. KG sales@gaptec-electronic.com – www.gaptec-electronic.com

Page 2 of 3 50ACPE\_4 – Rev. 2023-1.2 Specifications subject to change without notice.

# Dimensions and recommended layout - Conformal coating



THIRD ANGLE PROJECTION

0	Pir	n-Out
000	Pin	Function
	1	AC(L)
000	2	AC(N)
00	3	
	4	-Vo
	5	+Vo

(1)-(8) any position must be connected to the earth( ((1)))

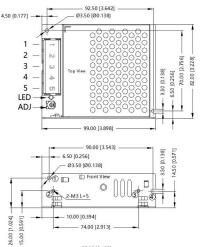
Position	Screw Spec.	L(max)	Torque(max)
2-3	M3	5mm	0.4N·m
6-7	M3	3mm	0.4N·m



Unit: mm[inch] Wire range: 22-12AWG Connector tightening torque: M3.5 , 0.8N·m General tolerances:  $\pm 1.00[\pm 0.039]$ 

# Dimensions and recommended layout - Terminal with protective cover

Right Vie



- 55.00 [2.165] -

2-M3 L=3

Bottom View

00

۲

M

8

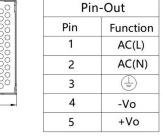
5

6

 $\square$ 

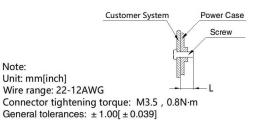
Note:

- 20.50 [0.807]



1-(any position must be connected to the earth( (1))

Position	Screw Spec.	L(max)	Torque(max)
2-3	M3	5mm	0.4N⋅m
6-7	M3	3mm	0.4N⋅m



30.00 [1.181

40.50 [1.594]