

60ACDRS_S Series

60W - Single Output AC-DC Converter - Universal Input - Isolated & Regulated Industrial DIN Rail Power Supply

A

Ð

Over-voltage class III

safety standards)

over-current,

input for 5s

mountable

Low ripple & noise

Output short circuit,

over-voltage protection Withstand 300VAC surge

DIN rail TS35X7.5/ TS35X15

(Designed to meet EN61558-1

🕂 Universal 85-264VAC or

- 120-370VDC input voltage Accepts AC or DC input
- (dual-use of same terminal)
- Operating ambient temperature
- range -40°C to +70°C High I/O isolation test voltage
- up to 4000VAC
- Industrial product
- technology design
- Low standby power consumption, high efficiency



Common specifications

Short circut protection:	Hiccup, continuous, self-recovery
Operation temperature range:	-40°C~+70°C
Storage temperature range:	-40°C ~+85°C
Storage humidity range:	< 95%
Operating Altitude:	2000m
Power Derating:	-40°C to -30°C • 5V/48V Output 3.0 %/cmin • 12V/15V Output 7.0 %/°C min • 24V Output 8.0 %/°C min +50°C to +70°C 2.0 %/°C min 85VAC - 100VAC 1.0 %/°C min
Safety standards:	UL62368-1/IEC62368-1 Safety Approval EN62368-1 (Report) Design refer to EN61558-1
Safety Class:	CLASS II
MTBF(using MIL-HDBK-217F@25°C):	>300,000 hours
Case material:	Plastic, heat-resistant (UL94V-0)
Cooling:	Free air convection
Dimensions:	92.66 x 52.00 x 58.00 mm
Weight:	175g Тур.

Input specifications

The second se					
Item	Test conditions	Min	Тур	Max	Units
Input Voltage Range	AC input DC input	85 120		264 370	VAC VDC
Input Frequency		47		63	Hz
Input Current	115VAC 230VAC			1.2 0.8	A A
Inrush Current	115VAC 230VAC		30 60		A A
Leakage Current	264VAC	0.25m	nA RMS	max.	
Hot Plug	Unavailable				

Isolation specifications

isolation specifica					
ltem	Test condition	Min	Тур	Max	Units
Isolation Test (Input - Output)	Electric Strength Test for 1min., (leakage current°C 5mA)	4000			VAC

GAPEC' GAPEC' BABINS Saries Babins Babins CE Mag Barne

AC-DC Converter

60 Watt

The 60ACDRS_S series is featuring a cost-effective, energy efficient solution for standard DIN-rail mounting. The products offer a high level of stability and immunity to noise, compliant with international IEC62368 standards for EMC and safety sepecifitions meet IEC/EN61000-4, CISPR32, EN55032, UL62368, IEC62368 and EN62368. These light weight AC-DC converters also have an extremely compact design for space saving and are ideal for applications such as industrial control equipment machinery and all kinds of applications in a harsh environment.

Output specification	IS				
Item	Test conditions	Min	Тур	Max	Units
Output voltage accuracy	0% - 100% load			±2	%
Line regulation	Rated load			±0.5	%
Load regulation	230VAC			±1.5	%
Ripple & Noise*	20MHz bandwidth (peak-to-peak value) • 5V Output • 12V Output • 15V Output • 24V Output • 48V Output			100 120 120 150 240	mV mV mV mV mV
Temperature Coefficient			±0.02		%/°C
Switching frequency			65		KHz
Minimum Load		0			%
Start-up Time				3	S
Hold-up Time	115VAC 230VAC		15 80		ms ms

 * Ripple & noise are measured at 20MHz of bandwidth by using a 12" twisted pair-wire terminated with a 0.1uf &47uf parallel capacitor.

Protection specifications

Over-load protection		≥120 % Io, self-recovery
Over-voltage protection	5V Output 12V Output 15V Output 24V Output 48V Output	≤7.5V (Output voltage clamp or hiccup) ≤16V (Output voltage clamp or hiccup) ≤20V (Output voltage clamp or hiccup) ≤36V (Output voltage clamp or hiccup) ≤60V (Output voltage clamp or hiccup)

Example: 60ACDRS S

- 60 = 60 Watts; AC = AC-DC; DR = Din Rail; S = Case style; 24 = Vout; S = Single output
 - vout, 5 Shigie ou

Note:

- Unless otherwise specified, parameters in this datasheet were measured under the conditions of Ta = 25°C, humidity <75% with nominal input voltage and rated output load;
- All index testing methods in this datasheet are based on our company corporate standards;
- We can provide product customization service, please contact our technicians directly for specific information;
- 4. Specifications are subject to change without prior notice.
- 5. Products are related to laws and regulations: see "Features" and "EMC";
- Our products shall be classified according to ISO14001 and related environmental laws and regulations, and shall be handled by qualified units.

60ACDRS_S Series

60W - Single Output AC-DC Converter - Universal Input - Isolated & Regulated Industrial DIN Rail Power Supply


EMC specifie	cations			
Emissions	CE	CISPR32/EN55032	CLASS B	
Emissions	RE	CISPR32/EN55032	CLASS B	
Immunity	ESD	IEC/EN61000-4-2	Contact ±6KV/Air ±8KV	Perf. Criteria A
Immunity	RS	IEC/EN61000-4-3	10V/m	perf. Criteria A
Immunity	EFT	IEC/EN61000-4-4	±2KV	perf. Criteria A
Immunity	Surge	IEC/EN61000-4-5	line to line ±2KV	perf. Criteria A
Immunity	CS	IEC/EN61000-4-6	10Vr.m.s	perf. Criteria A
Immunity	Voltage dips, short interruptions and voltage variations immunity	IEC/EN61000-4-11	0%, 70%	perf. Criteria A

Product Selection Guide

Approval	Part Number	Power [W]	Output [Vo, VDC]	Rated Current [A]	Output Voltage Adjustable [Range, V]*	Efficiency at 230VAC [%, Typ.]	Capacitive Load [µF, Max.]
UL	60ACDRS_05S	32.5	5V	6.5A	4.9-5.5	84	20000
UL	60ACDRS_12S	54	12V	4.5A	10.8-13.8	88	10000
UL	60ACDRS_15S	60	15V	4.0A	13.5-18.0	89	8000
UL	60ACDRS_24S	60	24V	2.5A	21.6-29.0	90	4000
UL	60ACDRS_48S	60	48V	1.25A	43.2-55.2	91	680

* The actual adjustment range may extend outside the values stated, care should be exercised to ensure that the output voltage and power levels remain within the published maximum values.

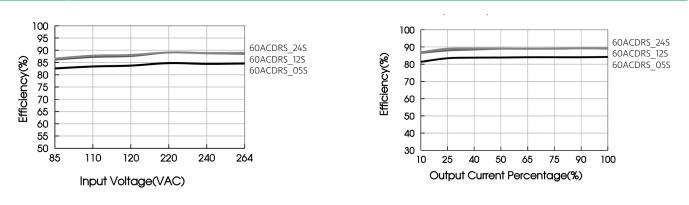
Typical characteristics



Note:

1. With an AC input between 85-100VAC and a DC input between 120-140VDC, the output power must be derated as per temperature derating curves; 2. This product is suitable for applications using natural air cooling; for applications in closed environment please consult factory or one of our FAE.

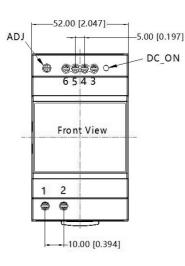
Efficiency



60ACDRS_S Series

60W - Single Output AC-DC Converter - Universal Input - Isolated & Regulated Industrial DIN Rail Power Supply

Mechanical dimensions



Pir	n-Out
Pin	
1	AC(L)
2	AC(N)
3	+Vo
4	+Vo
5	-Vo
6	-Vo

THIRD ANGLE PROJECTION ()

Note:

Unit: mm[inch] ADJ: adjustable resistance to change output voltage Wire range: 24-12 AWG Tightening torque: Max 0.4 N·m Mounting rail: TS35 General tolerances: ±1.00[±0.039]

