

75ACPE 4 series

75W - Single Output AC-DC Converter - Enclosed Switching - Universal Input - Isolated



AC-DC Converter

75 Watt

- Universal 85 264VAC or 120 - 373VDC Input voltage
- Accepts AC or DC input (dual-use of same terminal)
- Operating ambient temperature range: -30°C to +70°C
- Low standby power consumption, high efficiency
- High I/O isolation test voltage up to 4000VAC
- Low ripple & noise

- Output short circuit, over-current, over-voltage protection
- Safety according to IEC/EN/ UL62368, EN60335, GB4943
- Withstand 300VAC surge input for 5s
- Over-voltage class || (designed to meet EN61558)
- Operating altitude up to 5000m

The 75ACPE_4 is one of GAPTEC's enclosed AC-DC switching power supply. It features universal AC input and at the same time accepts DC input voltage, cost-effective, low no load power consumption, high efficiency, high reliability and double or reinforced insulation. These converters offer excellent EMC performance and meet IEC/EN61000-4, CISPR32/EN55032, IEC/UL/EN62368, EN60335, GB4943 standards and they are widely used in areas of industrial, LED, street light control, electricity, security, telecommunications, smart home etc.







Common specifications	;				
Item	Test conditions	Min	Тур	Max	Units
Short circut protection	recovery time <5s after the short circuit disappear		Hiccup, continuous, self-recovery		S,
Operating temperature		-30		+70	°C
Storage temperature		-40		+85	°C
Storage humidity	Non-condensing			95	%RH
Operating humidity	Non-condensing	20		90	%RH
Switching Frequency			65		kHz
Power derating	Operating temp derating • 5V output/+40 to +70°C • Other output/+50 to 70°C Input voltage derating	1.3 2			%/°C %/°C
	85VAC-100VAC	1.33			%/VAC
Safety standard	Meet IEC/EN/UL62368/EN60335/EN61558/GB4943				
Safety certification	IEC/EN/UL62368/EN60335/EN	v61558	/GB49	43	
Safety class	CLASS I				
MTBF	MIL-HDBK-217F@25°C	>300	,000 h		
Case Material	Metal (AL1100, SGCC)				
Dimensions	99.00 x 97.00 x 30.00 mm				
Weight	220g TYP.				
Cooling Method	Free air convection				

Input specifications					
Item	Test conditions	Min	Тур	Max	Units
Input Voltage Range	AC inputDC input	85 120		264 373	VAC VDC
Input frequency		47		63	Hz
Input current	• 115VAC • 230VAC			2 1	A A
Inrush current (Cold start)	• 115VAC • 230VAC		40 65		A A
Leakage current	240VAC	<0.75r	nΑ		
Hot plug	Unavailable				

Output specifications					
Item	Test conditions	Min	Тур	Max	
Output voltage accuracy	Full load range • 5V • 12V/15V/24V/36V/48V		±2.0 ±1.0		%
Line regulation	Rated load		±0.5		%
Load regulation	0% - 100% load • 5V • 12V/15V/24V/36V/48V		±1 ±0.5		%
Ripple & noise*	20MHz bandwidth; peak-to-peak value • 5V • 12V/15V • 24V • 36V • 48V			100 120 150 200 200	mV mV mV mV
Temperature coefficient	0°C to 50°C, 230VAC		±0.03		%/°C
Minimum load		0			%
Stand-by power consumption				0.3	W
Hold-up time	• 115VAC • 230VAC	8 55			ms ms

*The "Tip and barrel method" is used for ripple and noise test, output parallel 47uF electrolytic capacitor and 0.1uF ceramic capacitor, please refer to Enclosed Switching Power Supply Application Notes for specific information.

Example:

75ACPE_24S4

75 = 75Watt; AC = AC-DC; PE = series; 24 = 24Vout; S = single output 4 = 4kVAC

Note:

- 1. Unless otherwise specified, parameters in this datasheet were measured under the conditions of Ta = 25° C, humidity <75%RH with nominal input voltage and rated output load;
- The room temperature derating of 5°C/1000m is needed for operating altitude greater than 2000m;
- 3. $\dot{\rm All}$ index testing methods in this datasheet are based on our company corporate standards
- In order to improve the efficiency at high input voltage, there will be audible noise generated, but it does not affect product performance and reliability;
- 5. We can provide product customization service,.
- 6. Products are related to laws and regulations: see "Features" and "EMC";
- The out case needs to be connected to the earth of system when the terminal equipment in operating;
- 8. Our products shall be classified according to ISO14001 and related environmental laws and regulations, and shall be handled by qualified units;

75ACPE 4 series

75W - Single Output AC-DC Converter - Enclosed Switching - Universal Input - Isolated

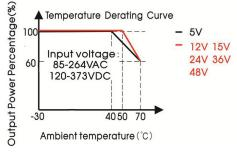
Protection specifications	5	
Over-current protection		110%-200% Io, self-recovery
Over-voltage protection	• 5V • 12V • 15V • 24V • 36V • 48V	≤ 6.75VDC (Output voltage clamp) ≤ 16.2VDC (Hiccup, self-recovery) ≤ 21.75VDC (Hiccup, self-recovery) ≤ 33.6VDC (Hiccup, self-recovery) ≤ 50VDC (Output voltage clamp) ≤ 60VDC (Output voltage clamp)

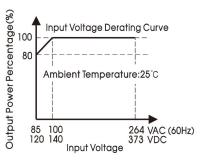
Isolation specifications							
Item	Test condition	Min	Тур	Тур Мах			
Isolation test	InputInput-outputOutput	2000 4000 1250			VAC VAC VAC		
Insulation resistance	At 500VDC • Input • Input-output • Output	100 100 100			MΩ MΩ MΩ		

EMC specifications	•			
Emissions	CE	CISPR32/EN55032	CLASS B	
Emissions	RE	CISPR32/EN55032	CLASS B	
Emissions	Harmonic current	IEC/EN61000-3-2	CLASS A	
Immunity	ESD	IEC/EN61000-4-2	Contact ±6KV/Air ±8KV	perf. Criteria A
Immunity	RS	EC/EN61000-4-3	10V/m	perf. Criteria A
Immunity	EFT	IEC/EN61000-4-4	±2KV	perf. Criteria A
Immunity	Surge	IEC/EN61000-4-5	line to line ±2KV/line to ground ±4KV	perf. Criteria A
Immunity	CS	IEC/EN61000-4-6	10Vr.m.s	perf. Criteria A
Immunity	Voltage dips, short interruptions and voltage variations immunity	IEC/EN61000-4-11	0%,70%	perf. Criteria B

Selection Guide						
Approval	Model	Output Power [W]	Nominal Output Voltage and Current [Vo/Io]	Output Voltage Adjustable Range (V)	Efficiency at 230VAC [%, typ]	Max. Capacitive Load (μF)
UL	75ACPE_05S4	70	5V/14A	4.5-5.5	86	10000
UL	75ACPE_12S4	72	12V/6A	10.2-13.8	88	6000
UL	75ACPE_15S4	75	15V/5A	13.5-18	88	5000
UL	75ACPE_24S4	76.8	24V/3.2A	21.6-28.8	90	1500
UL	75ACPE_36S4	75.6	36V/2.1A	32.4 - 39.6	90	1000
UL	75ACPE_48S4	76.8	48V/1.6A	43.2-52.8	91.5	680

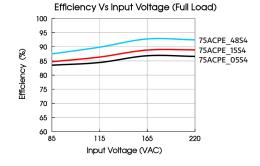
Product Characteristic Curve

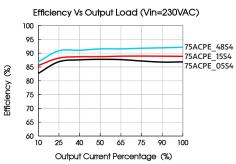




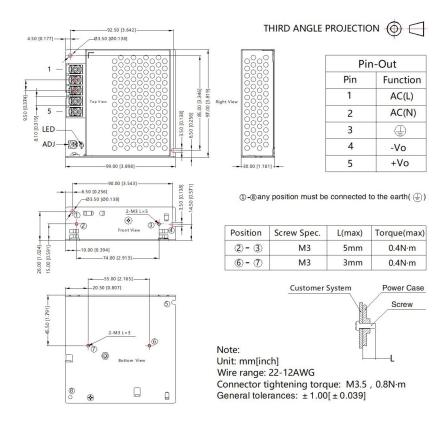
- 1. With an AC input voltage between 85 -100VAC and a DC input between 120 -140VDC the output power must be derated as per the temperature derating curves;
- 2. This product is suitable for applications using natural air cooling; for applications in closed environment please consult FAE.

Efficiency





Dimensions and recommended layout - Conformal coating



Dimensions and recommended layout - Terminal with protective cover

